



## 1 Light + 1 Fan Switch Module



### Model No-AK1L1F10A



ARRAN

#### Highlight Points:

- 1: Share Switch access with Family members
- 2: Works with normal switches as well
- 3: Control from Anywhere in the world
- 4 : Schedule your switch time or Customize scenes
- 5: Fits your existing switch board
- 6: Works Online & Offline, Even when your internet is down, you can still access your devices via your Wifi
- 7: Longer Life ,Easy To Install, Reliable, Small size, light weight,

#### 1 Year Warranty.







# Model No-AK1L1F10A

## 1 Light + 1 Fan switch Module:

Before Installation Please Read Wiring Diagram Carefully

# Wiring Diagram

#### How to Reset Device For Wi-Fi Configuration?

STEP 1: After all connection to Reset the device, you need to on and off the switch connected Manually faster for 4 to 5 time till the LED Indicator is Blinking

STEP 2:After reset you can add the switch by auto scan on Smartlife App (Turn On Location, Bluetooth & Wi-Fi for auto discovery)

# Simplify your Life with Akay Smart's home Automation Switches


Technical Specification:

Input Voltage: 90-250V AC, 50/60Hz Load: 10 OR 16 Amp/Gang (depending on

switch moeule)

Wi-Fi - 2.4GHz - 802.11b/g/n





AKYA LED (www.akyaled.com)

Office Address:office no -16,Ground foor,Citi Mall, New Link Road,Andheri West, Mumbai -400 053.

Factory Address: Unit 2 & 3, Anjali Udhyog, Navghar Road, Vasai (E), Maharashtra 401 208